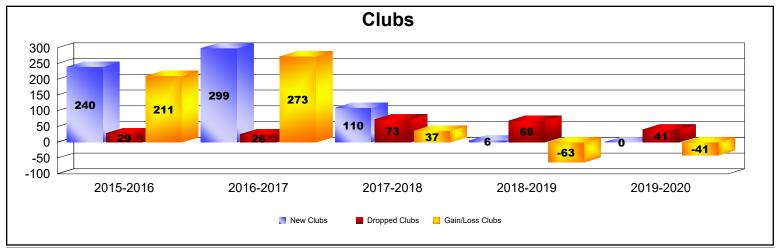
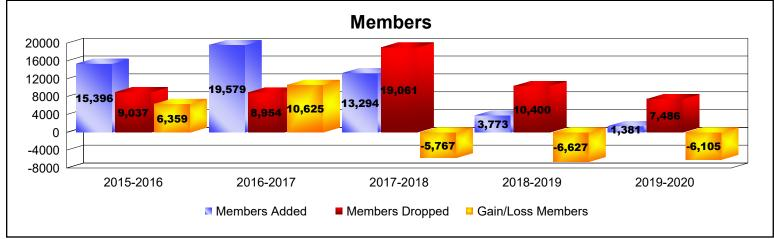
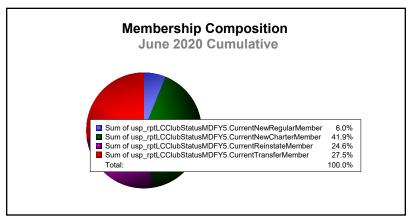
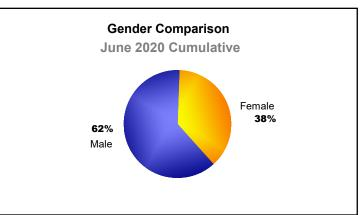
## **China Council of Lions Clubs Office**

Year	New Clubs	Dropped Clubs	Gain/ Loss Clubs	New Members	Charter Members	Reinstate Members	Transfer Members	Total Member Added	Total Members Dropped	Gain/ Loss Members
2015-2016	240	29	211	6,721	8,102	374	199	15,396	9,037	6,359
2016-2017	299	26	273	8,707	10,155	403	314	19,579	8,954	10,625
2017-2018	110	73	37	7,296	4,870	751	377	13,294	19,061	-5,767
2018-2019	6	69	-63	2,165	912	281	415	3,773	10,400	-6,627
2019-2020	0	41	-41	83	578	340	380	1,381	7,486	-6,105
Average	131	48	83	4,994	4,923	430	337	10,685	10,988	-303









MBR0065 Page 1 of 1 9/9/2020 2:55:58AM